ZMJ100P Density Monitor



ZMJ100P Density Monitor

.....

Description

These instruments are used to monitor SF_6 gas density in sealed tanks. They are applied to indicate gas density and to provide a signal outputs when the density reaches preset threshold values. They are designed to monitor High Voltage systems. It can provide multiple solutions to support new substations and the intelligent transformation of existing substations.



- With temperature compensation, ensuring higher measuring accuracy.
- Suitable for indoor or outdoor installation.
- AISI 304 hermetically sealed stainless steel case.
- Gas line connecting parts are made of AISI 316 stainless steel.
- The on-screen display value and output signals are immune from the impact of external environment, such as altitude.
- Electric contact switch design can ensure the precise and stable SF₆ gas density monitoring.
- Up to 4 sets of switch contacts can achieve overpressure alarm, dual alarm or double locking and many other options, making the monitoring more secure and reliable.

Application

- SF₆ Gas Insulated Switchgear (GIS)
- SF₆ Insulated Circuit Breakers
- SF₆ Insulated Pole-Mounted Switch
- SF₆ Insulated Transformers
 SF₆ Insulated Mutual Inductor
- SF₆ Insulated Busbar Systems

Options

- Oil-filled.
- Power-frequency withstand voltage: 2.5kV 50/60 Hz 1min.
- Wide temperature range : Optional-40°C \sim +60°C or -60° C \sim +60° C.
- Measuring medium: SF₆, Air, N₂, SF₆+N₂ and other gases.

.....

Technical Parameters

Case diameter

Scale range

Accuracy

Degree of protection

Ambient conditions

Leakage rate

Process connection

Installation method

Electrical connection

Insulation properties

Contact type

Impact rating

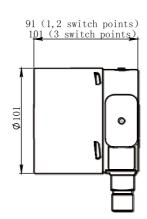
Contact electrical parameters

Window glass

Weight

Pressure element

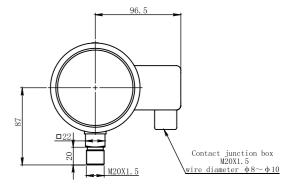
Dimensions



```
100mm
-0.1 \sim 0.9 MPa (customizable)
±1.0%FS (+20±1°C), ±1.8%FS (-20°C~+60°C)
 (gas phase); Optional: \pm 1.6\%FS (+20\pm 1^{\circ}C),
\pm 2.4\%FS (-20°C~ +60°C) (gas phase)
IP65
-20° C \sim +60° C, relative humidity \leq 95%RH
\leq 1 \times 10^{-9} \text{Pa} \cdot \text{m}^3/\text{s} (Helium leakage inspection)
M20 \times 1.5, (customizable)
Radial or Axial
Plug-in connection M20 X 1.5 sealing head
cable size: 1.5mm<sup>2</sup> recommended, upper limit 2.5mm<sup>2</sup>
Insulation resistance: >100 MΩ (500 V DC)
Withstand voltage: 2kV, 50/60 Hz, 1min
Magnetic snap-action switch
80%Ag, 20%Ni, 10µm Gold plated
50g (oil-filled), 30g (non-oil-filled)
30W/50VA, 1A (upper limit)
220VDC/380V 50/60Hz (upper limit )
Laminated safety glass
```

1.0kg

Bourdon tubes



ZMJ100PR **Density Monitor**



ZMJ100PR Density Monitor

Application

- SF₆ Gas Insulated Swithchgear (GIS)
- SF₆ Insulated Circuit Breaker
- SF₆ Insulated Pole-Mounted Switch
- SF₆ Insulated Transformer
- SF₆ Insulation CT or PT
- SF₆ Insulated bus system

Options

- Power frequency withstand voltage: 2.5kV, 50/60 Hz 1min.
- Oil filled or not.
- Can detect SF₆, Air, N_2 , SF₆+ N_2 and other gases.
- Communication: 4-20mA(Two wire).
- Wider temperature range: optional -40°C ~ +60°C or -60°C ~ +60°C.

.....

Description

ZMJ100PR density Monitor is used to monitor the density of SF₆ gas in the hermetic chamber, which can locally display the gas density on the plant, and alarm when the density reaches the set value. Further more, it can do the real-time remote transmission of SF₆ gas density data, to achieve online remote monitoring function. Ideally suited for the high voltage gas system monitoring. It can be used in the new substation building and intelligent transformation of existing substation.

Features

- Higher accuracy of pressure thanks to bimetallic temperature compensator.
- Mechatronics design, has precision mechanical structure, and has real-time remote transmission function of electronic signals and on-site dispaly and control.
- RS485 bus interface, easy to do the system expansion, and to achieve telemetry, remote control functions. Strong EMC capability.
- Suited for different indoor and outdoor installation requirements.
- The sealed case is made of AISI 304 stainless steel.
- The connecting parts are made of AISI 304 stainless steel
- The field display value and output signal are not affected by the external environment such as altitude.
- Up to 4 sets of contacts, can achieve a variety of options such as double alarm and double lock for safer and more reliable monitoring.

.....

| Remote part of the main electrical performance indicators and specifications | | | | |
|--|------------|-----------|--|--|
| Operating voltage | 10~30VDC | | IEC61000-4-2: Level 4 | |
| Power consumption | <0.5W | EMC tests | IEC61000-4-3: Level 3 | |
| Communication mode | RS485 | | IEC61000-4-4: Level 4 IEC61000-4-5: Level 3 | |
| Communication protocol | Modbus RTU | | IEC61000-4-6: Level 3 | |
| Bandrate | 9600bps | | IEC61000-4-8: Level 5 | |

Technical Parameters

Case diameter

Scale range

Accuracy

Degree of protection

Ambient condition

Leakage rate

Process connection

Installation method

Electrical connection

Insulation property

Contact type

Impact rating

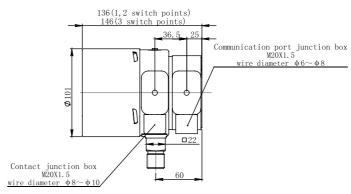
Contact electrical parameters

Window glass

Weight

Pressure element

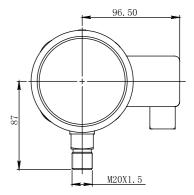
Dimensions



```
100mm
```

```
-0.1 ~ 0.9MPa (customizable)
±1.0%FS(+20±1°C),±1.8%FS(-20°C~+60°C)(gas);
Selectable: \pm 1.6\%FS (+20\pm 1^{\circ}C) , \pm 2.4\%FS (-20°C\sim
+60°C) (gas)
IP65
-20°C ~ +60°C realative humidity ≤ 95%
\leq 1 \times 10^{-9} \text{Pa} \cdot \text{m}^3/\text{s} (Helium leakage inspection)
M20 x 1.5 (customizable)
Radial or Axial
Pluggable connector, wire diameter 1~ 2.5 mm<sup>2</sup>
(1.5mm<sup>2</sup> recommended)
Insulation resistance: >100MΩ (DC500V)
Power frequency withstand voltage: 2kV, 50/60Hz, 1min
Magnetic snap action switch
(80% silver, 20% nickel, 10µm gold plated)
50g(Oiled), 30 g(Oil-free)
30W/ 50VA, 1A, max.
220VDC/ 380V 50/ 60Hz max.
Laminated safety glass
1.2kg
Bourdon tube
```





HM100PR **Density Monitors**



Suitable for indoor or outdoor installation.

Up to four sets of switch contacts can achieve overpressure alarm, dual alarm or double locking and many other solutions, ensuring the monitoring more secure and reliable.

.....

Application

- SF₆ Gas Insulated Switchgear (GIS)
- SF₆ Insulated Circuit Breakers
- SF₆ Insulated Pole-Mounted Switch
- SF₆ Insulated Transformers
- SF₆ Insulated Mutual Inductor
- SF₆ Insulated Busbar Systems

Description

These instruments are used to monitor SF₆ gas density in sealed tanks. They are applied to provide a signal outputs when the density reaches the set value. At the same time, they reliably output SF₆ gas density signal for remote monitoring. They are specifically designed for over 500KV EHV grade application field, adapting multi-level protection and full range of shielding measures to ensure the reliable operation of the products.

Features

- They adopt highly reliable protection circuit design, multi-level isolation and filtering technology, thus effectively inhibiting the intrusion of conductive interference.
- They adopt the full-body shield design, stainless steel shielding shell, shielding junction box and shielding window glass, thus ensuring the ability of anti-electromagnetic radiation interference.
- They are able to adopt the optic fiber communication backstage, thus avoiding data transmission link from electromagnetic interference.
- The use of high-precision SF₆ density algorithm ensures that the background monitoring data coincides with those field instructions.
- They are compatible with ordinary SF₆ remote products. They do not need other modifications in strong interference occasions.
- The temperature compensation device ensures higher measurement accuracy.

.....

Power supply 24V DC IEC61000-4-2 level 4/A (8KV/15kV) IEC61000-4-3 level 4/A (30V/m) IEC61000-4-4 level 4/A (4KV) Pow Сог

| Powerconsumption | < 2W | | IEC61000-4-5 | level 4/A | (+/-2Kv) |
|--------------------|------------|-----------------------------------|--|-------------------------------------|--|
| Communication mode | RS485 | Anti-electromagnetic interference | IEC61000-4-6 IEC61000-4-8 IEC61000-4-9 | level 3/A level 5/A level 5/A | (10V) (100A/m) (1000A/m) |
| Protocol | ModBus RTU | | IEC61000-4-10 IEC61000-4-12 | level 5/A level 4/A | (100A/m) (4KV) |
| Baud rate | 9600bps | | IEC61000-4-17 IEC61000-4-29 | level 3/A 0.1s/A | (10%UN) (40%U _T /70%U _T) |

Technical Parameters

Case diameter

Scale range

Accuracy

Degree of protection

Ambient conditions

Leakage rate

Process Connection

Installation method

Electrical connection

Contact insulation performance

Contact type

Impact rating

Contact electrical parameters

Window glass

Weight

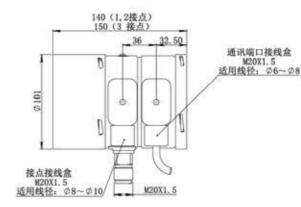
Pressure element

Options

Oil-filled.

■ Measuring medium: SF₆, Air, N₂, SF₆ + N₂ and other gases.

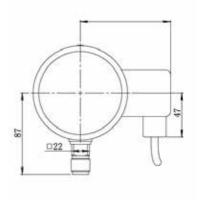
Dimensions



```
100mm
-0.1 \sim 0.9 MPa (customizable)
±1.0%FS (+20±1°C), ±1.8%FS (-20°C~+60°C)
 (gas phase); Optional: \pm 1.6\%FS (+20\pm 1^{\circ}C),
\pm 2.4\%FS (-20°C\sim +60°C) (gas phase)
IP65
-20° C \sim +60° C, relative humidity \leq 95% RH
\leq 1 \times 10^{-9} \text{Pa} \cdot \text{m}^3/\text{s} (Helium leakage inspection)
M20 \times 1.5, (customizable)
Radial or Axial
Plug-in connection M20 \times 1.5 sealing head
cable size: 1.5mm<sup>2</sup> recommended, upper limit 2.5mm<sup>2</sup>
Insulation resistance: >100MΩ (DC 500V)
Withstand voltage: 2kV, 50/60Hz, 1min
Magnetic snap-action switch
80%Ag, 20%Ni, 10µm Gold plated
50g (oil-filled), 30g (non-oil-filled)
30W/50VA, 1A (upper limit)
220VDC/380V 50/60Hz (upper limit)
Laminated safety glass
1.2kg
Bourdon tubes
```

■ Wide temperature range : Optional-40°C~ +60°C or -60° C \sim +60° C.





ZMJ60XD Density Monitors





ZMJ60XD Density Monitors

.....

Application

- SF₆ Gas Insulated Switchgear (GIS)
- SF₆ Insulated Circuit Breakers
- SF₆ Insulated Pole-Mounted Switch
- SF₆ Insulated Transformers
- SF₆ Insulated Mutual Inductor
- SF₆ Insulated Busbar Systems

Description

These instruments are used to monitor SF_6 gas density in sealed tanks. They are applied to indicate the gas density and to provide a signal outputs when the density reaches the set value. They are designed to monitor High Voltage systems. They can provide multiple solutions to support new substations and the intelligent transformation of existing substations.

Features

- Using gas compensation, higher set point accuracy.
- Suitable for indoor or outdoor installation.
- Microswitch can switch freely between normally open and normally closed points.
- Up to 4 pairs of switches, multiple options such as double alarms and double locks can be realized, making monitoring more secure and reliable.
- High shock resistance.
- No need to fill oil, no oil leakage hazard.
- Normally closed contacts will not falsely alarm due to vibration.

Options

- Wider temperature range: -40°~ +60°C .
- Used to detect SF₆, Air, N_2 , SF₆ + N_2 and other gases.

Technical Parameters

Scale range

Accuracy of set point

Accuracy of indicator

Degree of protection

Ambient conditions

Leakage rate

Process connection

Installation method

Electrical connection

Insulation properties

Contact type

Impact rating

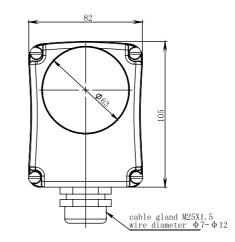
Contact electrical parameters

Window glass

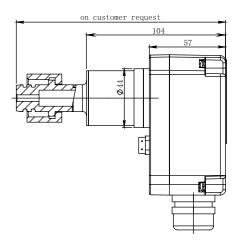
Weight

Pressure element

Dimensions



```
-0.1 ~ 0.9MPa
\pm 10 KPa @-30°C\sim +60°C (gas phase)
Within the range of the dial \pm 10 KPa @20°C \pm 1°C
IP65
-20°C to+60°C, relative humidity ≤ 95%RH
\leq 1 \times 10^{-9} Pa-m<sup>3</sup>/s (Helium leakage inspection)
M20×1.5 (customizable)
Radial or Axial
Pluggable connector,
wire diameter 0.2~ 2.5mm<sup>2</sup>
Insulation resistance: > 100 M\Omega (DC 500V)
Withstand voltage: 2kV, 50/60 Hz, 1min
Microswitch
50g
10(1.5)A,250V AC
0.1(0.05)A,250V DC
Laminated safety glass
1.0kg
Bellows
```



ZMJ60XDR Density Monitor



ZMJ60XDR Density Monitor

Application

- SF₆ Gas Insulated Swithchgear (GIS)
- SF₆ Insulated Circuit Breaker
- SF₆ Insulated Pole-Mounted Switch
- SF₆ Insulated Transformer
- SF₆ Insulation CT or PT
- SF₆ Insulated bus system

Optionals

■ Measuring Medium: SF₆, Air, N₂, SF₆+N₂ and other gases.

.....

Description

ZMJ60 XDR density Monitor is used to monitor the density of SF_6 gas in the hermetic chamber, which can locally display the gas density on the plant, and alarm when the density reaches the set value. Further more, it can do the real-time remote transmission of SF_6 gas density data, to achieve online remote monitoring function. Ideally suited for the high voltage gas system monitoring. It can be used in the new substation building and intelligent transformation of existing substation.

Features

- The higher accuracy of setting pressure points due to "reference-chamber" principle, which is ideally suited for different indoor and outdoor installation requirements.
- The micro-switch is used as the signal output element to realize the free switching between normally open and normally closed points.
- Up to 4 set of contacts.s, can achieve a variety of options such as double alarm and double lock, more safe and reliable monitoring.
- High shock resistance, No need to fill oil, no potential oil leakage.
- Normally closed contact will not false alarm due to vibration.
- RS485 bus interface, easy to do the system expansion, and to achieve telemetry, remote control functions.

.....

■ Strong EMC capabilit.

| The second se | | |
|---|-----------------------|-------------------------------|
| Remote part of the main e | lectrical performance | indicators and specifications |
| include part of the main e | leetheat perior manee | |

| Operating voltage | 10~30VDC | | IEC61000-4-2: Level 4 IEC61000-4-3: Level 3 IEC61000-4-4: Level 4 IEC61000-4-5: Level 4 IEC61000-4-6: Level 3 |
|------------------------|------------|-----------|---|
| Power consumption | <0.5W | | |
| Communication mode | RS485 | EMC tests | |
| Communication protocol | Modbus RTU | | IEC61000-4-8: Level 5 IEC61000-4-9: Level 5 |
| Bandrate | 9600bps | | IEC61000-4-9: Level 5 |

Technical Parameters

Scale range

Accuracy of set pressure point

Accuracy of indication

Accuracy of transmitter

Degree of protection

Ambient condition

Leakage rate

Process connection

Installation method

Electrical connection

Insulation property(contact part)

Contact type

Impact rating

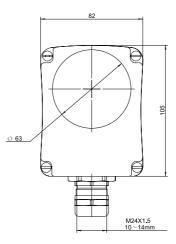
Contact electrical parameters

Window glass

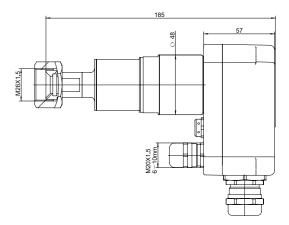
Weight

Pressure element

Dimensions



```
-0.1~0.9MPa
\pm 10 kPa @ -30 \sim +60 ° C (gas)
±10 kPa @ -30 ~ +60 ° C (gas)
Pressure: \pm 0.5\%FS
Temperature: ±1°C
Pressure at 20°C: ±1.0%FS
IP65
-30°C ~ +60°C , relative humidity: \leq 95%RH
\leq 1 \times 10^{-9} Pa-m<sup>3</sup>/s (Helium leakage inspection)
M20×1.5 (customizable)
Radial or Axial
Pluggable connector, wire diameter 0.2~2.5 mm<sup>2</sup>
Insulation resistance: >100MΩ (DC500V)
Power frequency withstand voltage: 2kV, 50/60Hz, 1min
Microswitch
50g
10(1.5)A, 250V AC
0.1(0.05)A, 250V DC
Laminated safety glass
1.0kg
Bellows
```



ZMJ80XD Density Monitor





ZMJ80XD Density Monitor

.....

Description

These instruments are used to monitor SF_6 gas density in sealed tanks. They are applied to indicate gas density and to provide a signal outputs when the density reaches preset threshold values. They are designed to monitor High Voltage systems

It can provide multiple solutions to support new substations and the intelligent transformation of existing substations.

Features

- Using reference gas chamber for higher accuracy.
- Class 1.0 display accuracy for full scale range.
- The dual compensation system ensures more accurate meter indication and node action throughout the temperature range.
- Suitable for indoor or outdoor installation.
- Up to three (3) sets of switch contacts.
- High shock resistance, no need to fill oil, no oil leakage hazard.
- Normally closed contacts will not falsely alarm due to vibration.

Technical Parameters

Scale range

Accuracy of set point

Accuracy of indication Degree of protection

Ambient conditions

Leakage rate

Process connection

Installation method

Electrical connection

Insulation properties

Contact type

Impact rating

Contact electrical parameters

Window Glass

Weight

Pressure element

Dimensions

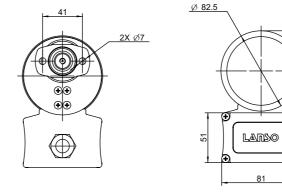
Application

- SF₆ Gas Insulated Switchgear (GIS)
- SF₆ Insulated Circuit Breakers
- SF₆ Insulated Pole-Mounted Switch
- SF₆ Insulated Transformers
- SF₆ Insulated Mutual Inductor
- SF₆ Insulated Busbar Systems



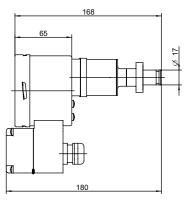
- Different measuring ranges.
- \blacksquare Measuring medium: SF_6^ Air, N_2^ SF_6+N_2 and other
- gases. ■ Protection grade: IP67.
- Operating temperature: Optional: -40°C~ +60°C.

.....



```
0 \sim 1.0MPa abs. (customizable)
\pm 1.0\%FS (-30°C\sim +60°C) (gas phase)
Rated pressure: \pm 1.0\%FS (+20\pm 1^{\circ}C)
IP65
-30° C \sim +60° C, relative humidity \leq 95%RH
\leq 1 \times 10^{-9} \text{Pa} \cdot \text{m}^3/\text{s} (Helium leakage inspection)
M20×1.5, (customizable)
Radial or Axial
Connect the plug when plugging,
wire diameter 0.2~2.5 mm<sup>2</sup>
Insulation resistance: >100 MΩ (DC 500V)
Withstand voltage: 2kV, 50/60 Hz 1min
Microswitch
50g
10(1.5)A,250V AC
0.1 (0.05)A,250V DC
Laminated safety glass
1.2kg
Bellow and Bourdon tube
```





ZMJ80XDR Density Monitor



ZMJ80XDR Density Monitor

Application

- SF₆ Gas Insulated Swithchgear (GIS)
- SF₆ Insulated Circuit Breaker
- SF₆ Insulated Pole-Mounted Switch
- SF₆ Insulated Transformer
- SF₆ Insulation CT or PT
- SF₆ Insulated bus system

Options

- Different measuring range.
- Measuring Medium: SF₆, Air, N₂, SF₆+N₂ and other gases.
- Operating temperature: Optional -40°C ~ +60°C .

.....

Description

ZMJ80 XDR density monitor is used to monitor the density of SF₆ gas in the hermetic chamber, which can locally display the gas density on the spot and alarm when the density reaches the set value. Further more, it can remote transmit real-time SF₆ gas density measurement data, to achieve online remote monitoring function. Ideally suited for the high voltage gas system monitoring. It can be used in the new substation building and intelligent transformation of existing substation.

Features

- The higher accuracy of setting pressure points using "reference-chamber" technique, which is ideally suited for different indoor and outdoor installation requirements.
- The microswitch is used as the signal output element to realize the free switching between normally open and normally closed set points.
- Up to 3 set of contacts, can achieve a variety of options such as double alarm and double lock, safer and more reliable monitoring.
- High shock resistance. No need to fill oil, no potential oil leakage.
- Normally closed contact will not false alarm due to vibration.
- RS485 modbus interface, easy to do the system expansion, to achieve telemetry and remote control functions.
- Strong EMC capability.
- ±1%FS display in full range, higher remote transmission module accuracy, higher indication and remote data consistency accuracy.
- The dual compensation system ensures more accurate at indication and contact throughout the temperature range.

.....

| Remote part of the main electrical performance indicators and specifications | | | | |
|--|------------|-----------|--|--|
| Operating voltage | 10~30VDC | | IEC61000-4-2: Level 4 IEC61000-4-3: Level 3 | |
| Power consumption | <0.5W | EMC tests | IEC61000-4-3: Level 3 IEC61000-4-4: Level 4 IEC61000-4-5: Level 4 IEC61000-4-6: Level 3 IEC61000-4-8: Level 5 IEC61000-4-9: Level 5 | |
| Communication mode | RS485 | | | |
| Communication protocol | Modbus RTU | | | |
| Bandrate | 9600bps | | IEC61000-4-10: Level 5 | |

Technical Parameters

Scale range

Accuracy of set pressure point

Accuracy of indication

Accuracy of transmitter

Degree of protection

Ambient condition

Leakage rate

Process connection

Installation method

Electrical connection

Insulation property(contact part)

Contact type

Impact rating

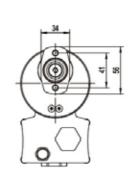
Contact electrical parameters

Window glass

Weight

Pressure element

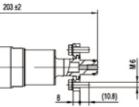
Dimensions

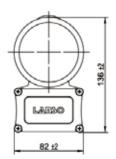




12221

```
-0.1~0.9MPa
±1.0%FS (+20±1°C)
\pm 1.6\%FS (-30°C\sim +60°C) (gas)
±1.0%FS (+20±1°C)
\pm 1.8\%FS (-20°C\sim +60°C) (gas)
\pm 2.3\%FS (-30°C\sim -20°C) (gas)
Pressure: \pm 0.5\%FS
Temperature: ±1°C
Pressure at 20°C: \pm 1.0\%FS
IP65
-30°C ~ +60°C , relative humidity: \leq 95%RH
\leq 1 \times 10^{-9} \text{Pa} \cdot \text{m}^3/\text{s} (Helium leak detection)
M20×1.5, (customizable)
Radial or axial
Contact connection: pluggable connector, wire diameter 0.2 ~ 2.5 mm<sup>2</sup>
Remote connection: pluggable connector, wire diameter 0.2 ~ 1.5 mm<sup>2</sup>
Insulation resistance: >100MΩ (DC500V)
Power frequency withstand voltage: 2kV, 50/60Hz, 1min
Microswitch
50g
10(1.5)A, 250V AC
0.1(0.05)A, 250V DC
Laminated safety glass
1.2kg
Bellow and Bourdon Tube
```





ZMJ100XD Density Monitor





These instruments are used to monitor SF_6 gas density in sealed tanks. They are applied to indicate gas density and to provide a signal outputs when the density reaches preset threshold values. They are designed to monitor High Voltage systems

It can provide multiple solutions to support new substations and the intelligent transformation of existing substations.

Features

- Reference chamber compensation for higher accuracy.
- Class 1.0 display accuracy for full scale range.
- Suitable for indoor or outdoor installation.
- Double compensation system is used to ensure that the indicator and contact action under the full temperature range are more accurate.
- Microswitch can switch freely between normally open and normally closed points.
- Up to 4 sets of switch contacts, multiple options such as double alarms and double locks can be realized, making monitoring more secure and reliable.
- High shock resistance, no need to fill oil, no oil leakage hazard.
- No need to fill oil, no oil leakage hazard.
- Normally closed contacts will not falsely alarm due to vibration.

Different measuring ranges.

Options

- \blacksquare Wider temperature range: Optional -40° C \sim +70° C.
- Measuring medium: SF₆, Air, N₂, SF₆+N₂ and other gases.

.....

Technical Parameters

Scale range

Accuracy of set point

Accuracy of indication

Degree of protection

Ambient conditions

Leakage rate

Process connection

Installation method

Electrical connection

Insulation properties

Contact type

Impact rating

Contact ratings

Window Glass

Weight

Pressure element

Dimensions

- SF₆ Gas Insulated Switchgear (GIS)
- SF₆ Insulated Circuit Breakers

Application

- SF₆ Insulated Pole-Mounted Switch
- SF₆ Insulated Transformers
- SF₆ Insulated Mutual Inductor
- SF₆ Insulated Busbar Systems



ZMJ100XD Density Monitor

.....

```
-0.1 \sim 0.9MPa (customizable)
```

```
±1.0%FS (+20±1°C)
±1.6%FS (-30°C~ +60°C) (gas phase)
Rated pressure: ±1.0%FS (+20±1°C)
±1.8%FS (-20°C~ +60°C) (gas phase)
±2.3%FS (-30°C~ -20°C) (gas phase)
IP65
```

-20° C \sim +60° C, relative humidity \leq 95%RH

 $\leq 1 \times 10^{-9} \text{Pa} \cdot \text{m}^3/\text{s}$ (Helium leakage inspection)

M20×1.5, (customizable)

Radial or Axial

Pluggable seven-pin connector

Insulation resistance: >100MΩ (DC500V) Withstand voltage: 2kV, 50/60 Hz,1min

Microswitch

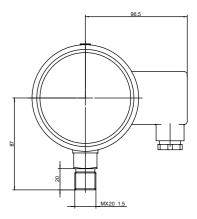
50g

10 (1.5)A,250V AC 0.1 (0.05)A,250V DC

Laminated safety glass

1.0kg

Bellow and Bourdon Tube



ZMJ100XDR Density Monitor



ZMJ100XDR Density Monitor

Application

- SF₆ Gas Insulated Swithchgear (GIS)
- SF₆ Insulated Circuit Breaker
- SF₆ Insulated Pole-Mounted Switch
- SF₆ Insulated Transformer
- SF₆ Insulation CT or PT
- SF₆ Insulated Bus System

Options

• Measuring Medium: SF_6 , Air, N_2 , SF_6+N_2 and other gases.

.....

Description

ZMJ100XDR density monitor is used to monitor the density of SF₆ gas in the hermetic chamber, which can locally display the gas density on the plant, and alarm when the density reaches the set value. Further more, it can do the real-time remote transmission of SF₆ gas density data, to achieve online remote monitoring function. Ideally suited for the high voltage gas system monitoring. It can be used in the new substation building and intelligent transformation of existing substation. ZMJ100X-DR density monitor meets the requirements of the National grid "QGDW123554-2023 Smart substation technical specification Part 4: Digital remote transmission meter".

Features

- The higher accuracy of setting pressure points due to reference-chamber technique, which is ideally suited for different indoor and outdoor installation requirements.
- The microswitch is used as the signal output element to realize the free switching between normally open and normally closed points.
- Up to 4 sets of contacts, can achieve a variety of options such as double alarm and double lock, more safe and reliable monitoring.
- High shock resistance. No need to fill oil, no potential oil leakage.
- Normally closed contact will not false alarm due to vibration.
- RS485 bus interface, easy to do the system expansion, and to achieve telemetry, remote control functions.
- Strong EMC capability.
- ±1%FS display in full range, higher remote transmission module accuracy, higher indication and remote data consistency accuracy.
- The dual compensation system ensures more accurate at indication and contact throughout the temperature range.

.....

| Technical Parameters for Remote Module | | | | |
|--|------------|-----------|---|--|
| Operating voltage | 10~30VDC | EMC tests | IEC61000-4-2: Level 4 IEC61000-4-3: Level 3 IEC61000-4-4: Level 4 IEC61000-4-5: Level 4 IEC61000-4-6: Level 3 IEC61000-4-8: Level 5 IEC61000-4-9: Level 5 | |
| Power consumption | <0.5W | | | |
| Communication mode | RS485 | | | |
| Communication protocol | Modbus RTU | | | |
| Bandrate | 9600bps | | IEC61000-4-10: Level 5 | |

Technical Parameters

Scale range

Accuracy of set point

Accuracy of indication

Accuracy of transmitter

Data Consistency

Degree of Protection

Ambient Condition

Leakage rate

Process connection

Installation method

Electrical connection

Insulation property(contact part)

Contact type

Impact rating

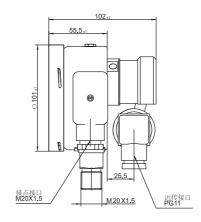
Contact electrical parameters

Window glass

Weight

Pressure element

Dimensions



```
-0.1~0.9MPa
```

@20°C ±1°C, ±1.0%FS @-40°C ~ +70°C, ±1.5%FS (gas) @20°C ±1°C, ±1.0%FS @-40°C ~ +70°C, ±2.0%FS (gas) Pressure: ±0.5%FS Temperature: ±1°C Pressure at 20°C: ±1.0%FS @20°C ±1°C, ±1.0%FS @-40°C ~ +70°C, ±1.6%FS (gas) IP65

-40°C ~ +70°C , relative humidity: \leq 95%RH

 $\leq 1 \times 10^{-9} \text{Pa} \cdot \text{m}^3/\text{s}$ (Helium leakage detection)

M20 x 1.5 (customizable)

Radial or Axial

Pluggable connector

Insulation resistance: >100MΩ (DC500V) Power frequency withstand voltage: 2kV, 50/60Hz, 1min

Microswitch

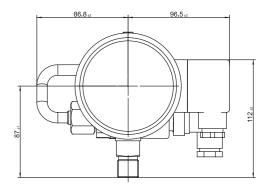
50g

10(1.5)A, 250V AC 0.1(0.05)A, 250V DC

Laminated safety glass

1.2kg

Bellows and Bourdon Tube



DT26 Density Transmitter



DT26 Density Monitor

Description

These instruments are used to monitor SF₆ gas density in sealed tanks. It can provide multiple solutions to support new substations and the intelligent transformation of existing substations.

Features

- SF₆ gas remote density transmitter suitable for medium and high pressure system monitoring.
- All welded sensor structure, long term stable sealing performance.
- RS485 bus communication (MODBUS RTU).
- The EMC characteristics of the transmitter meet the requirements of IEC 61000-4-2 to IEC 61000-4-6 standards.
- Compact design.

Technical Parameters

Measuring range

- Temperature measurement range
- Pressure measurement accuracy
- Temperature measurement accuracy
- Density (P20) measurement accuracy
- Degree of protection
- Ambient conditions
- Leakage rate
- Electrical connection
- Weight

Technical Parameters for Remote Module

| Power supply | 24V DC |
|--------------------|------------|
| Power consumption | < 0.5W |
| Communication mode | RS485 |
| Protocol | Modbus RTU |
| Baud rate | 9600bps |

Dimensions

Application

- SF₆ Gas Insulated Switchgear (GIS)
- SF₆ Insulated Circuit Breakers
- SF₆ Insulated Pole-Mounted Switch
- SF₆ Insulated Transformer
- SF₆ Insulated Mutual Inductor
- SF₆ Gas insulated busbar systems
- SF₆ insulated inflatable cabinet

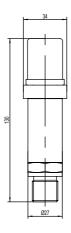
.....

■ SF₆ insulated RMU

Options

- Process connection: M20 \times 1.5(customizable).
- Measuring Medium: SF₆, Air, N₂, SF₆ + N₂ and other gases.

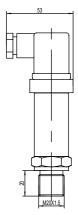
.....



| 0 to 1.0MPa abs.or 0 to 0.2MPa abs.(customized) |
|---|
| -40°C∼ +80°C |
| ±0.5% FS |
| ±1°C |
| ±1.0%FS |
| IP65 |
| -40° C to 70° C, relative humidity \leqslant 95%RH |
| \leqslant 1 \times 10 $^{.9}$ Pa \cdot m³/s (Helium leakage inspection) |
| Hirschmann Connector |
| 0.2kg |

EMC tests

IEC61000-4-2:level 4 IEC61000-4-3:level 3 IEC61000-4-4:level 4 IEC61000-4-5:level 4 IEC61000-4-6:level 3



DT10 Density Transmitter





DT10 Density Transmitter

.....

Description

DT10 density transmitter is used to monitor the density of gas in a closed container. It can be used in the new substation building and intelligent transformation of existing substation.

Features

- Suitable for medium or high volatage systems.
- All welded sensor structure, long-term stable sealing performance.
- RS485 bus interface (Modbus RTU).
- Strong EMC capability.

Technical Parameters

Measuring range

Accuracy of transmitter

Degree of protection

Ambient Condition

Leakage rate

Process connection

Electrical connection

Weight

Technical Parameters for Remote Module

| Operating voltage | 10~30VDC |
|------------------------|------------|
| Power consumption | <0.5W |
| Communication mode | RS485 |
| Communication protocol | Modbus RTU |
| Baudrate | 9600bps |

Dimensions

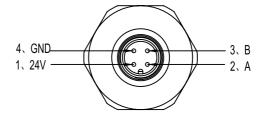
Application

- SF₆ Gas Insulated Switchgear (GIS)
- SF₆ Insulated Circuit Breaker
- SF₆ Insulated Pole-Mounted Switch
- SF₆ Insulated Transformer
- \blacksquare SF₆ Insulation CT or PT
- SF₆ Insulated bus system

Options

■ Measuring Medium: SF₆, Air, N₂, SF₆ + N₂ and other gases.

.....



```
0~1.0MPa
```

```
Temperature: \pm 1^{\circ}C

Pressure: \pm 0.5\%FS.

Pressure at 20°C: \pm 1.0\%FS.

IP65

-40^{\circ}C ~ +70°C , Relative humidity \leq 95\%RH

\leq 1 \times 10^{-9} Pa·m<sup>3</sup>/s (Helium leakage inspection)

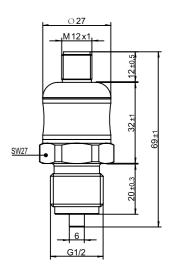
M20 x 1.5 (customizable)

M12 x 1 Circular connector

0.3kg
```

EMC tests

IEC61000-4-2: level 4(15kV) IEC61000-4-3: Level 3 (10V/m) IEC61000-4-4: Level 4 (4kV) IEC61000-4-5: level 3 (1kV /2kV) IEC61000-4-8: level 5 (100A/m) IEC61000-4-9: level 5 (1000A/m) IEC61000-4-10: level 4Class(30A/m)



RD40 Density Transmitter





RD40 Density Transmitter

.....

Description

The RD40 density transmitter is used to monitor the temperature, pressure and density of the gas in the closed container, and the functional parameters meet the requirements of the National Grid "QGDW123554-2023 Smart substation technical specification Part 4: Digital remote transmission meter" standard. It can be used in the new substation building and intelligent transformation of existing substation.

Features

- All welded sensor structure, long-term stable sealing performance.
- RS485 bus interface, easy to do the system expansion.
- Meet the requirements of "QGDW123554-2023 Smart substation technical specification Part 4: Digital remote transmission meter".
- Small size, beautiful structure.

Technical Parameters

Measuring range

Accuracy of transmitter

Degree of protection

Ambient condition

Leakage rate

Process connection

Electrical connection

Shock resistance class

Weight

| Technical Parameters for Remote Module | | |
|--|------------|--|
| Operating voltage | 10~30VDC | |
| Power consumption | <0.5W | |
| Communication mode | RS485 | |
| Communication protocol | Modbus RTU | |
| Bandrate | 9600bps | |

Dimensions

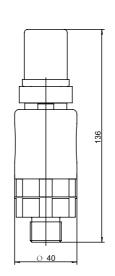
Application

- SF₆ Gas Insulated Switchgear (GIS)
- SF₆ Insulated Circuit Breaker
- SF₆ Insulated Pole-Mounted Switch
- SF₆ Insulated Transformer
- SF₆ Insulation CT or PT
- SF₆ Insulated Bus System

Options

■ Measuring Medium: SF₆, Air, N₂, SF₆ + N₂ and other gases.

......



```
-0.1 ~ 0.9MPa

Pressure: \pm 0.5\%FS

Temperature: \pm 1^{\circ}C

Pressure at 20°C: \pm 1.0\%FS

IP65

-40°C ~ +70°C, relative humidity: \leq 95\%RH

\leq 1 \times 10^{-9} Pa·m<sup>3</sup>/s (Helium leakage inspection)

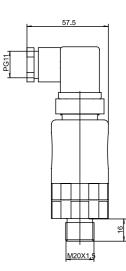
M20 x 1.5 (customizable)

Hirschmann connector

50 g

0.5kg
```

EMC tests
EMC te



CV Self-closed Valve





CV Self-closed Valve

Application

- SF₆ Gas Insulated Switchgear (GIS)
- SF₆ insulated circuit breakers
- SF₆ insulated pole-mounted switch
- SF₆ insulated transformer
- SF₆ insulated mutual inductor
- SF₆ Gas insulated busbar systems
- SF₆ insulated inflatable cabinet
- SF₆ insulated RMU

Description

This product is a device connecting SF₆ gas density meter or density monitor and SF₆ gas chamber; after the completion of the assembly, SF₆ gas chamber can be effectively sealed. It can be applied to high and medium voltage equipment.

Features

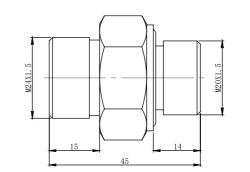
- Self-sealing: when this valve is disconnected from either side, it can seal and stop the flow of gas.
- Can withstand repeated usage.
- Can be used on outdoor switchgear.
- Can connect SF₆ gas filling and vacuum pumping devices.

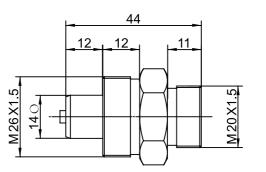
■ Can connect SF₆ gas recovery truck.

Options

- Process connections: customizable
- Nominal diameter: customizable

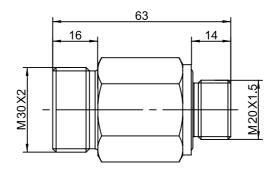
| Technical Parameters | |
|----------------------|--|
| Valve material | stainless steel, aluminum or a copper alloy |
| Nominal bore | DN6、DN8、DN12、DN20 etc. |
| Surface finish | Aluminum: Oxidation treatment Stainless steel, copper alloys: Not processed |
| Ambient conditions | -40° C to 60° C |
| Leakage rate | $\leq 1 \times 10^{-9} Pa \cdot m^3/s$ |



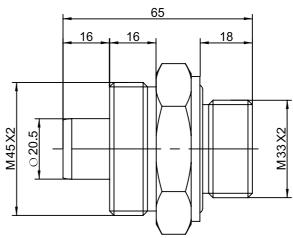


DN8

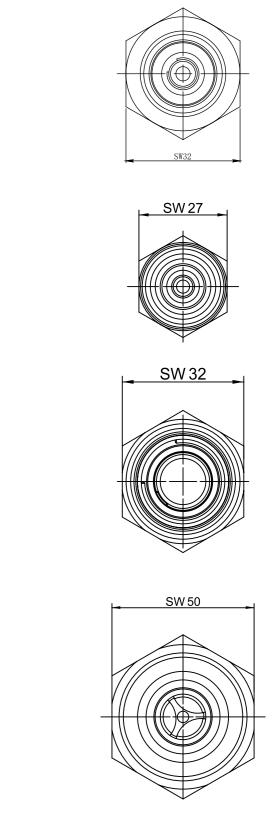
DN6



DN12



DN20



FMZ Valves



FMZ Valves

Application

- Gas Insulated Switchgear (GIS)
- Gas Insulated Lines (GIL)
- SF₆ circuit breakers
- Gas insulated busbar systems
- Gas Insulated Ring Main Units
- Gas Insulated Switchgear
- Gas Insulated switches

Gas insulated transformers

Technical Paramete

Description

This product is a connecting device of SF₆ density monitor to SF₆ switchgear. The maintenance personnel can inspect SF₆ density monitor or replace without disassembling the device from installed switchgear. It provides a solution to the problem of disassembling for monitor inspection, replacement and gas filling, avoiding damages to the sealing surface and seal rings of the switch caused by disassembling of valves in the process of regular checks. Therefore, it can reduce the leakage rate, improve the work efficiency, and ensure the safe operation of SF₆ electrical switch.

Features

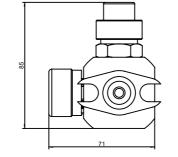
- The SF₆ density meters can be inspected/replaced without disassembling the SF₆ density meter/monitor.
- Operation can be done by one person alone without removing screws, convenient, labor - saving and time-saving.
- Easy for personnel on site to make micro water detection and gas filling.
- Avoid the damage to sealing surface and seal rings due to disassembling.
- High-quality stainless steel with good looking appearance, never get rusted.
- With stainless steel rain cover, it can resist rain and sun, greatly improving the reliability and service life of the density relay.

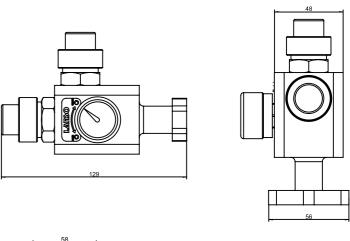
Options

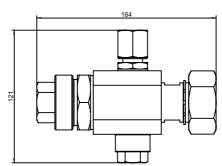
- Process connections: customizable
- Nominal diameter: customizable
- Valve type: needle valve or ball valve

| rechinical rarameters | |
|---|--|
| Material | Aluminium /Copper alloy/ stainless steel |
| Nominal bore | DN6、DN8、DN12、DN20 etc. |
| Surface Finish | Aluminium – anodized Copper alloy – natural AISI304 stainless steel-natural |
| Ambient conditions | -40° C to +70° C |
| Leakage rate | Needle valve: ≤ 1×10 ⁻⁸ Pa·m³/s Ball valve: ≤ 1×10 ⁻⁹ Pa·m³/s |
| Operating pressure range | 0~1.6MPa |
| Upper limit of explosion-proof pressure | 6.4MPa |
| | |

Dimensions

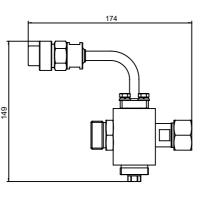


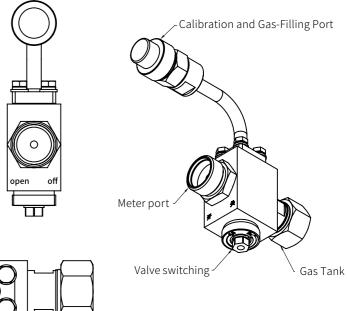


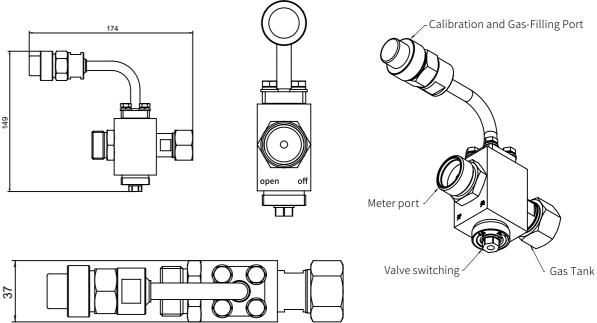




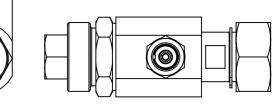
Schematic diagram (high-voltage version)







Schematic diagram (medium voltage version)



ACM product Surge arrester digital leakage ampere meter



ACM product Surge arrester digital leakage ampere meter

.....

Technical Parameters

Description

Surge arrester digital leakage ampere meter mainly monitors the metal oxide Surge arrester in the substation of 35kV and above voltage level. The device has the function of periodic automatic monitoring and detection of the state parameters of the metal oxide arrester, such as the full current and the number of movements. With long-term stable working ability, with power failure without loss of data, self-diagnosis, self-reset function; With fault alarm function.

Features

- High precision through-core transformer, and completely isolated from the primary circuit, high safety.
- Distributed measurement structure, that is, local measurement, digital transmission, through RS485 digital signal transmission to the background.
- High measurement accuracy, better than the national standard requirements.
- Integrated structure design, three-layer shield design, high reliability.
- Use LED display to display monitoring data, convenient observation.

.....

■ The protection grade is IP66.

Technical Parameters

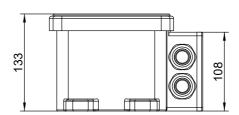
2. General product parameters

Ambient temperature Relative humidity Atmospheric pressure Voltage level Residual voltage test High current shock resistance test Square-wave impulse current tolerance test Measuring range Measuring error Measurement repeatability Discharge counter Data update Data storage capacity LED display Power supply mode Device power consumption Protection grade Mounting type Weight

Dimensions

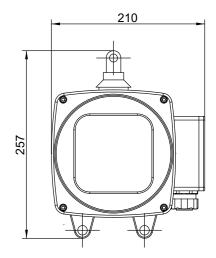
1.Electromagnetic Compatibility

| Testing standards | Grade |
|---|---------|
| GB/T 17626.2 Electrostatic Discharge (ESD) | Level 4 |
| GB/T 17626.3 Radio frequency electromagnetic field radiation | Level 3 |
| GB/T 17626.8 Power Frequency Magnetic Field | Level 5 |
| GB/T 17626.9 Pulsed magnetic field | Level 5 |
| GB/T 17626.10 Damped Oscillatory Magnetic Field | Level 5 |
| GB/T 17626.11 Voltage Sags | Level 3 |
| GB/T 17626.4 Electric fast transient pulse group | Level 4 |
| GB/T 17626.5 Surge (impact) | Level 4 |
| GB/T 17626.6 Conducted disturbances induced by radio frequency fields | Level 3 |



Specifications

-40°C∼ +70°C $5\% \sim 95\%$ 80 kPa ∼ 110kPa 35kV and above voltage class zero 100kA 600A $100 \mathrm{uA} \sim 5 \mathrm{mA}$ \pm (reading*1% +5uA) RSD < 0.5% $0 \sim 999$ Every 5 second 10000 entries $100 \mathrm{uA} \sim 5 \mathrm{mA}$ Pa: AC 220 (1±10%) V, 50 (1±5%) Hz <10VA IP66 screws 3.6kg



TR-80-R Intelligent gas relay



TR-80-R Intelligent gas relay

.....

Description

Intelligent gas relay is a basic device applied to oil immersed transformer. It can monitor the accumulation of gas generated by leakage current, arc, flashover and other faults in the transformer in real time, and send out alarm signals when the gas reaches a certain amount; In case of serious internal fault of transformer (such as interturn short circuit, etc.), use the oil flow surge phenomenon generated at this time to trigger contact connection, and quickly lock the main circuit of transformer to protect the transformer.

Product features

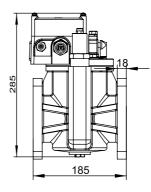
- Up to three alarms, three locks, triple redundancy design, improve product reliability.
- It can monitor the volume of gas gas online in real time and transmit it to the background through RS485 digital signal (compatible with 4-20mA analog signal); The external independent gas volume monitoring chamber isolates the interference on the volume monitoring caused by the operation of other components.
- The all-metal high-strength movement framework is used to stabilize the flow rate setting value of up to 2.5 m/s.
- The float main shaft is equipped with imported precision bearings to increase bearing support and eliminate the hidden danger of wear due to float shaft bore.
- The streamlined float ensures stance stability at high oil speeds.
- Protection grade reaches IP67, strong salt spray resistance environment (360 hours NSS salt spray test).

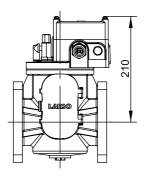
......

| Technical Parameters | | |
|-----------------------------|---------------------|-------------------------------|
| Material of main components | Case | aluminum alloy |
| Material of main components | Observation glass | UV resistant protective glass |
| Mandaine en incoment | Oil temperature | - 40 °C ~+100 °C |
| Working environment | Ambient temperature | - 40 °C ~+70 °C |

| Electrical characteristics Uplimit rated power of action point Auxiliary action point Mainboard power supply Power frequency withstand voltage Analog output Digital signal output | Action point properties | Setting range of oil speed alarm | | |
|--|-------------------------------|--|--|--|
| Cable connectorM25X1.5 (for action point), one on both Uplimit rated power of action point)Lectrical characteristicsUplimit rated power of action point Auxiliary action point Mainboard power supplyElectrical characteristicsPower frequency withstand voltage Analog output Digital signal outputNumber of contactsup to seven pairs, six pairs of dry s Suitable for high altitude environment Degree of protection:Degree of protection:IP67Electromagnetic compatibility characteristicsIEC 61000-4-2 Clas IEC 61000-4-3 Clas IEC 61000-4-4 Clas | | Electronic auxiliary action point | | |
| Electrical characteristics Uplimit rated power of action point Auxiliary action point Auxiliary action point Mainboard power supply Power frequency withstand voltage Analog output Digital signal output Number of contacts up to seven pairs, six pairs of dry s Suitable for high altitude environment Degree of protection: IP67 IEC 61000-4-2 Clas Electromagnetic compatibility characteristics IEC 61000-4-3 Clas | Installation environment | protective cover is | required for out | |
| Auxiliary action point Auxiliary action point Mainboard power supply Power frequency withstand voltage Analog output Digital signal output Number of contacts Suitable for high altitude environment Degree of protection: IP67 Electromagnetic compatibility characteristics | Cable connector | M25X1.5 (for action point), one on bo | | |
| Electrical characteristics Mainboard power supply Power frequency withstand voltage Analog output Digital signal output Upt to seven pairs, six pairs of dry s Suitable for high altitude environment Degree of protection: IP67 IEC 61000-4-2 Clas IEC 61000-4-3 Clas IEC 61000-4-4 Cl | | Uplimit rated power of action poin | | |
| Electrical characteristics Power frequency withstand voltage Analog output Digital signal output Number of contacts up to seven pairs, six pairs of dry s Suitable for high altitude environment Degree of protection: IP67 Electromagnetic compatibility characteristics IEC 61000-4-2 Clas IEC 61000-4-2 Clas IEC 61000-4-3 Clas IEC 61000-4-4 Clas | | Auxiliary action poi | int | |
| Power frequency withstand voltage Analog output Digital signal output Digital signal output up to seven pairs, six pairs of dry s Suitable for high altitude environment Degree of protection: IP67 Electromagnetic compatibility characteristics | Electrical characteristics | Mainboard power s | supply | |
| Digital signal output Number of contacts up to seven pairs, six pairs of dry s Suitable for high altitude environment Degree of protection: Degree of protection: IP67 Electromagnetic compatibility characteristics IEC 61000-4-2 Clas IEC 61000-4-3 Clas IEC 61000-4-4 Clas | | Power frequency withstand voltage | | |
| Number of contacts up to seven pairs, six pairs of dry s Suitable for high altitude environment Degree of protection: Degree of protection: IP67 Electromagnetic compatibility characteristics IEC 61000-4-2 Class IEC 61000-4-3 Class IEC 61000-4-4 Class IEC 61000-4-4 Class | | Analog output | | |
| Suitable for high altitude environment Degree of protection: IP67 Electromagnetic compatibility IEC 61000-4-2 Clas characteristics IEC 61000-4-4 Clas | | Digital signal output | | |
| Degree of protection: IP67 Electromagnetic compatibility characteristics IEC 61000-4-2 Clas IEC 61000-4-2 Clas IEC 61000-4-3 Clas IEC 61000-4-4 Clas | Number of contacts | up to seven pairs, six pairs of dry sp | | |
| Electromagnetic compatibility IEC 61000-4-2 Clas characteristics IEC 61000-4-3 Clas IEC 61000-4-4 Clas | Suitable for high altitude er | vironment | | |
| Electromagnetic compatibilityIEC 61000-4-3 ClascharacteristicsIEC 61000-4-4 Clas | Degree of protection: | IP67 | | |
| | 0 | IEC | C 61000-4-3 Class C 61000-4-4 Class | |

Dimensions

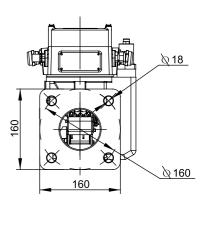


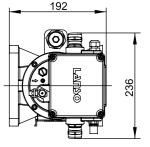


Design drawing of remote transmission type

| | 0.7~2.5m/s, accuracy \pm 12% ; Three pairs of dry spring contacts for light and heavy gas alarm (three alarms and three locks) |
|-------|---|
| | 1 pair |
| utdo | oor use, Suitable for high altitude environment |
| oth s | ides of the junction box;4X0.5 Shielded cable (for remote signal) |
| oint | 50W (5A), uplimit switching current: 3A |
| | uplimit switching power 150W (5A) |
| | 18~36 VDC |
| ge | between reed tube contact groups, to ground: 2.5KV DC/AC 1min Reed contact normally open, auxiliary contact normally open: 1.0KV DC/AC 1min |
| | 4~20mA |
| | communication protocol ModBus RTU RS-485 |
| sprir | ng contacts, and one pair of auxiliary changeover contacts |
| | |
| | |

| ss IV | IEC 61000-4-6 Class III | IEC 61000-4-12 Class III |
|--------|-------------------------|--------------------------|
| ss III | IEC 61000-4-8 Class V | IEC 61000-4-17 Class III |
| ss IV | IEC 61000-4-9 Class V | |
| ss IV | IEC 61000-4-10 Class IV | |
| | | |





VDA-01 SF₆ gas density relay calibrator



Description

VDA-01 SF₆ gas density relay calibrator is a fully automatic intelligent SF₆ gas density relay calibrator. It adopts embedded microprocessor and totally enclosed SF₆ gas circulation system to conduct performance calibration on various SF₆ gas density relays, normal temperature pressure gages and P20 pressure gages. The calibrator is used in production, maintenance and monitoring of SF₆ gas products and is especially applicable in power system to provide convenience in production and safe running of SF₆ electric products.

Features

- The instrument has built-in capsule replaceable gas chamber based on self-owned patent. Its calibration scope covers 0-1Mpa in full scale. Calibration work is stable and smooth and can be finished at one stroke without need of interruption for gas charging.
- The instrument has built-in capsule replaceable gas chamber and replace static seal with dynamic seal to improve airtightness of the instrument.
- During calibration, SF₆ gas conducts internal circulation without discharge into atmosphere, which is more environment friendly and safer.
- It boasts dual-seal design consisting of hand valve and self-sealing valve in its structure. It is easy to operate and prevents moisture and air from entering pipe. There is no discharge or leakage of SF₆ before and after calibration.
- Cleaning and charging device has simple structure and is easy to operate. Cleaning and charging reduce mini water and foreign gas content inside it.
- It can automatically identify normally open type normally close type of density relay. It can calibrate single signal (single alarm, single blocking), single alarm single blocking and single alarm dual blocking density relay.
- It can conduct off-line calibration. It is equipped with a full set of transition adaptor. Density relay of most switch models can receive onsite online calibration without being detached.
- It has engineering plastic casing, which is beautiful and solid with high protection class.

.....

Configuration

- 1 set of host.
- 1 temperature sensor; a full set of transition adaptor; cleaning and charging device; 1 dedicated kit; 1 piece of power cable; 1 copy of factory inspection record; 1 copy of user manual.
- Option: One toolbox (including a complete set of transition joints).

| Technical Parameters | |
|---|---|
| Working power supply | |
| Measurement range | |
| Accuracy | |
| Resolution | |
| Density contact node calibration | |
| Calibration time of full scale range | |
| Calibration of full scale at one stroke without need of interru | I |
| 7-inch extra large industry-grade color touch screen. | |
| Ultra-large capacity memory to store calibration data. | |
| Attached with high-speed thermo-sensitive mini-printer to p | |
| In-built USB interface to facilitate data sharing. | |
| | |



VDA-01 SF₆ gas density relay calibrator

.....

Accessories: 1 piece of connecting gas pipe with both self-sealing sides; 1 piece of calibration point sampling wire;

24V lithium battery or AC220V

Pressure calibration scope of 0~1Mpa; temperature of -40°C ~+125°C

Class 0.2

pressure display resolution of 0.0001Mpa; temperature display resolution of 0.1°C

Single signal (single alarm, single blocking), single alarm single blocking, single alarm dual blocking

 \leq 5min with smooth air pressure adjustment process.

uption.

print calibration result after calibration is completed.

BWY-806A11 Series Oil Temperature Indicator





BWY-806A11 Series Oil Temperature Indicator

.....

Technical Parameters

1.Electromagnetic compatibility

GB/T 17626.2 Electrostatic Discharge (ESD) Level 4 GB/T 17626.3 Radio frequency electromagnetic field radiation Level 3 GB/T 17626.8 Power Frequency Magnetic Field Level 5 GB/T 17626.9 Pulsed magnetic field Level 5 GB/T 17626.10 Damped Oscillatory Magnetic Field Level 5 GB/T 17626.11 Voltage Sags Level 3 GB/T 17626.4 Electric fast transient pulse group Level 4 GB/T 17626.5 Surge (impact) Level 4 GB/T 17626.6 Conducted disturbances induced by radio frequency fields Level 3

Description

The oil temperature indicator is specifically used to measure and monitor the top oil temperature of transformers.Perform oil temperature monitoring, non-electricity protection, Remote transmission of temperature information, Cooling capacity grading control and other functions.

Features

- High measurement accuracy, It is a 1.5% FS (-25 °C ~65°C) all weather product that exceeds IEC requirements.
- Adopting a distributed measurement structure, On site measurement, Digital Transmission, Transmit RS485 digital signal to the backend.
- non-electricity protection, Using constant temperature coefficient high nickel alloy edge welding elastic elements to drive pointer thermometers.
- Adjustable temperature control switch contacts.
- Six sets of temperature control switches, Cooling capacity grading control.
- Integrated structural design of alloy die-casting,

.....

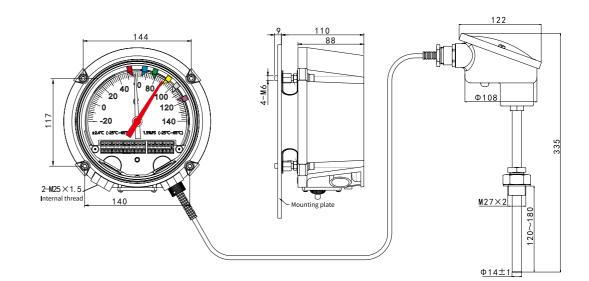
- Higher strength.
- Protection level IP65.

Technical Parameters

2.Oil Temperature Indicator Technical Parameter

| Product characteristics |
|-------------------------|
| Ambient temperature |
| Measuring range |
| Relative humidity |
| Number of switches |
| Switch capacity |
| Remote signal |
| Indication error |
| Accuracy |
| Precision error |
| Capillary length |
| Minimum division |
| Degree of protection |
| Switch setting interval |
| |

Dimensions



Specifications

```
-40°C ~+65°C
-20°C ~+140°C
\leq 95% RH (No condensation)
6
AC 220V/5A DC110V/1A
Meter outputs two Pt100 signals
Composite sensor outputs two Pt100 signals
±2.4°C (-25°C ~+65°C)
1.5%FS (-25°C ~+65°C)
±2.4°C
6m、9m、12m (Other lengths can be customized)
2°C
IP65
                      Κ4
                           Κ5
   ≥0. 2°C ≥15°C ≥0. 2°C ≥15°C ≥0. 2°C
```

JXQ Series RS485 Hub





JXQ Series RS485 Hub

Application

■ RS485 bus connections

Features

- The interface adopts optical isolation technology to prevent lightning surges from introducing into the converter and equipment.
- It automatically detects and controls the RS485 data stream, and can automatically generate the RS485 transceiver switching enable signal based on the transmitted data.

Description

JXQ series RS485 hub is a RS-485 bus splitter designed to address the requirements of large RS-485 systems in complex electromagnetic environments. The product supports transmission rates up to 115.2Kbps. To ensure safe and reliable data communication, the RS-485 interface uses optical isolation technology to prevent lightning surges from introducing into the converter and equipment. The built-in optical isolator and 1500W surge protection circuit provide 2500V isolation voltage and effectively prevent lightning, ESD, and grounding interference. The power supply uses an external switching power supply for reliable operation.

In the RS-485 mode of operation, the discrimination circuit automatically senses the direction of data flow and switches the enable control circuit automatically, solving the delay problem of RS-485 transceiver conversion easily. It is widely used in power collection systems and is a high-performance and cost-effective data interface conversion product.

JXQ series RS-485 HUB provides star-type RS-485 bus connection. Each port has short circuit and open circuit protection. Optical isolation of 2500V allows users to easily improve the RS-485 bus structure, divide network segments, and improve communication reliability. When lightning or equipment failure occurs, the problematic network segment will be isolated to ensure the normal operation of other network segments. This performance greatly improves the reliability of the existing RS-485 network and effectively reduces maintenance time of the network.

- Each port has short circuit and open circuit protection, and any interface failure will not affect the normal operation of other interfaces.
- The number of RS485 interfaces is optional for 4 or 8 ports.

.....

Technical Parameters

Interface characteristics

- Operating voltage
- Transmission medium
- Operating mode
- Signal display
- Interface protection
- Transmission rate

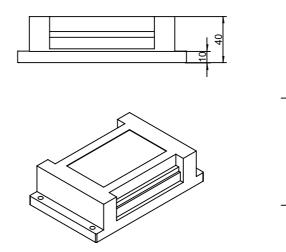
Size

- Operating environment
- Installation method

Optional selection

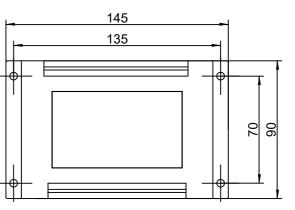
| Model | Instruction |
|-----------|-------------------|
| JXQ-RS-08 | Eight RS485 ports |
| JXQ-RS-04 | Four RS485 ports |

Dimensions



| The interface is compatible with EIA/TIA's RS-232C and RS- 485 standards |
|--|
| DC 12-48V with a current of 350mA |
| twisted pair or shielded wire |
| asynchronous half-duplex |
| Eleven signal indicators including power (PWR), transmit (TX), receive (RX), and fault (E1-E8) indicators. |
| Using optical isolation |
| 300bps-115.2kbps |
| 145mmx90mmx40mm |
| Temperature: -40°C ~+85°C , relative humidity: 5%~95% |
| Rail installation |
| |

| Installation | Operate power |
|-------------------|---------------|
| Rail installation | 12~48VDC |
| Rail installation | 12~48VDC |



DA Series Digital meter monitoring terminal



Description

DA-type digital meter monitoring terminal is a communication management machine product based on embedded hardware. The system adopts Linux operating system and is stable, reliable, and easy to use. It adopts a highly integrated new generation of 32-bit computer internally, and can be integrated with our company's dedicated communication management software. It can be used to collect information from the entire field of power distribution automation system and send it to the local background or remote dispatching master station, and at the same time, it will pass the command of the background or master station to each measurement and control device to achieve local or remote control.

DA-type digital meter monitoring terminals can directly collect data from all devices in the automation system, supporting over 100 protocols, such as Modbus, IEC101, IEC103, IEC104, IEC61850, CSC2000, DL645, etc., and send them to the monitoring background through the user-specified communication protocol (101, 104, Modbus, CDT, etc.) and communication medium (ethernet, fiber optics, etc.), completing the background monitoring of the entire site.



DA Series Digital meter monitoring terminal

.....

Application

Online monitoring of digital meters

Features

- Support Modbus, IEC101, IEC103, IEC104, CSC2000, DL645 and other up to 100 protocol conversion, fully support IEC61850 standard.
- Support the State Grid "Smart Substation Technical specification Part 4: Digital remote meter" meter access.
- Support multi-channel adaptive industrial 10/100M Ethernet, 2/4 optional; Multiple RS485 ports, 4/8/16 optional.
- Support one single mode and one multi-mode fiber output. Support a variety of voltage access, a variety of installation
- methods. Support data storage, block logic programming.

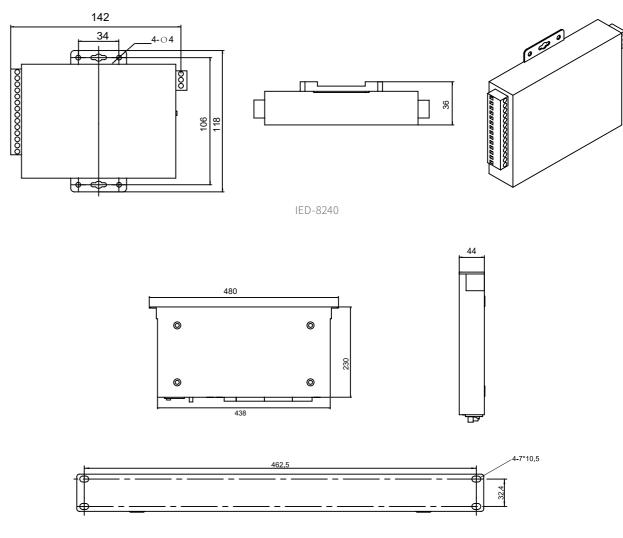
.....

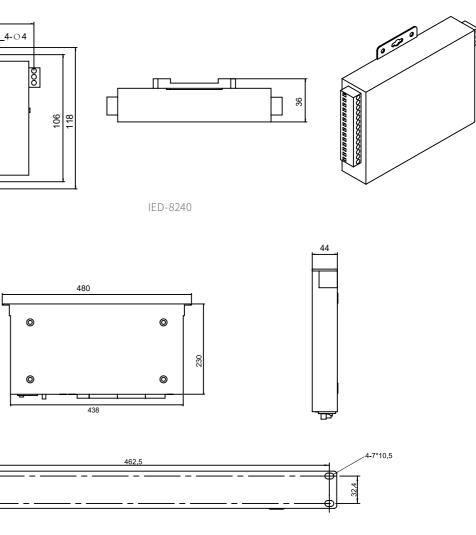
- The RS485 port uses optoelectronic isolator.
- -40°C ~ +85°C Ambient condition 220VAC/220VDC (some series use DC24V power supply) Operating voltage Power consumption <15W

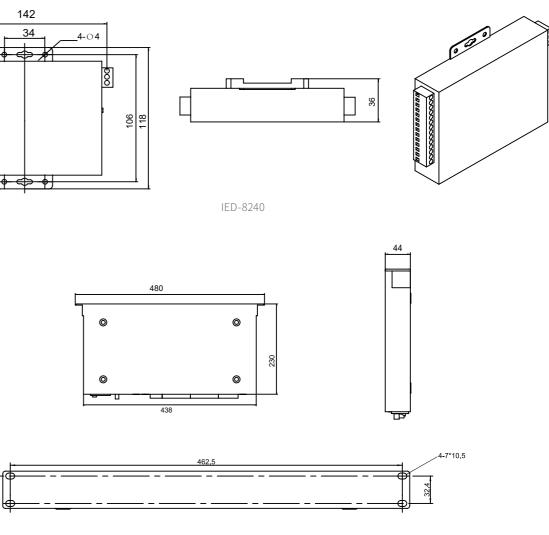
Optional selection

| Model | Instruction | Installation | Operate power |
|------------|--|------------------|---------------|
| DA8240 | Two 10M/100M Ethernet ports and four RS485 ports | Flat mounting | 9~24VDC |
| DA8600-8-D | Four 10M/100M Ethernet ports and eight RS485 ports | Flat mounting | 12~24VDC |
| DA8600-8 | Four 10M/100M Ethernet ports and eight RS485 ports | 1U rack mounting | 85~230VDC/VAC |
| DA8600-16 | Four 10M/100M Ethernet ports and sixteen RS485 ports | 1U rack mounting | 85~230VDC/VAC |
| DA8600-8-F | Two 10M/100M Ethernet ports, eight RS485 ports, One single-mode Fibre Channel port and one multi-mode Fibre Channel port | 1U rack mounting | 85~230VDC/VAC |

Dimensions







IED-8600

GLM type SF₆ gas chamber leak monitoring system

Configuration

■ SF₆ quantitative leak monitoring alarm system host. ■ Accessories: SF₆/O₂ double gas transmitter (on-demand), 1 fan controller, 1 warning light, and cable (several).

A DESCRIPTION OF A DESC 55.0.深生器

GLM type SF₆ gas chamber leak monitoring system

- The well-designed high-frequency, low-current, high-voltage switching power supply is applied to the SF6 sensor monitoring head, which is characterized by safety, reliability, and high efficiency. Take full advantage of the flexibility of the microcontroller.
- 85V ~ 265V AC, to meet the different field environment needs.
- Large-screen LCD color display, beautiful and generous, running status at a glance. Simple operation interface, simple operation.
- The large-capacity memory supported by the system host can store historical data for more than one year. The excellent performance of the query system software ensures that the system can quickly query historical data in seconds.

.....

Description

The SF₆ gas leakage quantitative alarm system is based on the current situation in which the power system emphasizes safe production, and is an intelligent online detection system designed and developed to provide personal health and safety protection for the personnel in the power distribution device room where SF₆ equipment is installed.

The system mainly detects the SF₆ gas content and oxygen content in the ambient air. When the SF₆ gas content in the environment exceeds the standard or lacks oxygen, it can alarm in real time. At the same time, the ventilation system is automatically turned on, with temperature and humidity detection, working status voice prompts, remote alarm, Historical data query and many other rich features.

Features

- The use of high-sensitivity imported sensors, long life, with false alarm filtering software, to avoid false alarms.
- The micro-monitoring technology can send out early on-site warnings and indicate the locations of gas leaks, promptly notify personnel in hazardous locations to evacuate, find and eliminate sources of leakage, and protect operating equipment.
- A cable connects the SF_6/O_2 transmitter, infrared, main unit, and fan controller, and can be discretely combined to achieve high field adaptability.
- Multi-point monitoring at the same time meets the needs of the site environment and improves monitoring reliability.
- The data can be transmitted far to the telecontrol control center via the RS485 or RS232 bus. The control center can also directly inquire and control the monitoring system.

.....

Technical Parameters

SF₆ gas concentration alarm range

SF₆ gas detection sensitivity

Oxygen concentration alarm point

Oxygen measurement accuracy

Temperature display range

Humidity display range

Input power

Alarm output point power supply

Fan output contact power supply

Fan ventilation time setting

Data storage capacity

Communication

| 50 ~ 2000PPM (alarm point can be set up, the state regula- tions 1000PPM) |
|--|
| ±5% setting |
| 18% |
| <0.4% |
| $-50 \sim 99^\circ\mathrm{C}$ |
| 0 to 99% RH |
| 85 ~ 265V AC |
| 2A |
| 16A |
| 15MIN/time or user set arbitrarily |
| 10000 entries |
| RS-485 standard protocol |
| |

SF₆ Gas Monitor and Receiver Based on LoRa Wireless Transmission Technology



 SF_6 Gas Monitor and Receiver Based on LoRa Wireless Transmission Technology (LS-WC and LS-WT Series)

Applications

- SF₆ Insulated Combination Apparatus (GIS)
- SF₆ Insulated Circuit Breaker
- SF₆ Insulated On-site Switch
- SF₆ Insulated Transformer
- SF₆ Insulated Mutual Inductor
- SF₆ Insulated Busbar System

Options

- The receiver has an RS485 MODBUS RTU output or a network port TCP/IP output.
- It comes with a background software package.
- The receiver can be equipped with an instrument cabinet.

Product Overview

 ${\rm SF_6}$ (Sulfur Hexafluoride) gas is widely used as an excellent insulating and arc-suppressing medium in medium and high voltage, as well as in high voltage switchgear and GIS. The density index of ${\rm SF_6}$ gas is crucial to its insulation and arc-suppressing performance.

SF₆ Gas State Monitor and Receiver (LS-WC and LS-WT series) are self-developed monitoring products by our company. The monitor can adapt to our full range of transmitters and remote density relays, monitoring SF₆ gas pressure, temperature, density, and moisture content in real time. The data is transmitted back to the background system in real time through wireless LoRa data transmission. The background system can perform online monitoring and analysis, and achieve functions such as real-time data query, historical data statistics, pre-set alarm reminders, and data curve query for all data. This system is mainly designed for real-time monitoring of critical equipment such as SF₆ gas insulated switchgear, GIS, transformers, and mutual inductors in various high-voltage electrical devices.

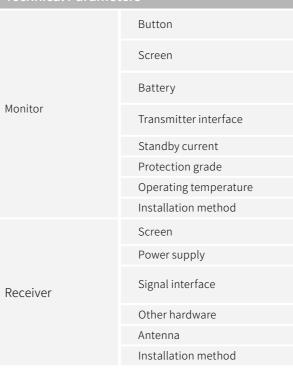
The monitor is powered by a battery and transmits data wirelessly, without the need for cables on site. The transmitters and remote density relays can be powered by the monitor, without the need for separate power supply on site.

Features

- The monitor is powered by a battery, without the need for cables on site, enabling non-stop upgrade and transformation of online monitoring systems.
- The monitor and receiver have user-friendly human-machine interfaces, facilitating field debugging and testing.
- The monitor can adapt to our full range of transmitters and remote density relays (with a accuracy of full scale 1.0), which can be configured according to customer needs with different functions, ranges, and interface sizes.
- It is suitable for both indoor and outdoor installations.
- The battery uses a large capacity lithium battery, with a service life of over 10 years (related to the data collection period).
- The receiver has data storage function; it can store data for over 10 years.
- The background software has data storage, query, and statistical analysis functions.
- It has a RS485 bus interface that can upload pressure, temperature, and density data in real time.
- It has 470MHz and 2.4GHz optional frequencies for wireless transmission.

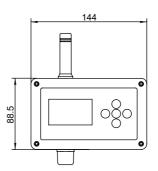
.....

Technical Parameters

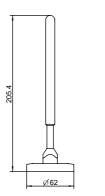


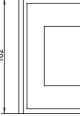
Dimensions

 $\begin{array}{l} \mbox{Monitor: } 144\times88.5\times66.5;\\ \mbox{Receiver: } 226\times16\times240;\\ \mbox{Instrument box: } 330\times235\times68. \end{array}$



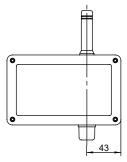




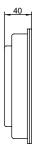


| Membrane keypad, with a life of 2 million presses at a force of 300gf Keypad. |
|---|
| Resolution: 12864 Dot ; Viewing size: 54.23 × 2.5mm Supply voltage: 3.3V ; Supply current: 45mA |
| Type: Lithium thionyl chloride battery; Nominal capacity: 19AH; Voltage: 3.6V |
| Power supply: 12V@20mA; Communication: RS485 protocol; Private protocol can be customized |
| <10uA |
| IP65 |
| -40° C ~ +70° C |
| Metal zip tie installation |
| Resistive touch 7-inch LCD screen Resolution: 1024*600 |
| 12V DC @1A (manufacturer can provide 220Vac adapter) |
| Double RS485 interface, two interfaces can use different communication protocols;RJ45 interface: 10M/100M; USB interface: 2.0 |
| 16G SD card |
| Suction cup antenna; Feeder line: 2m (2m~20m) |
| Wall mounted installation |









KL50 Pressure Gauge



Description

These instruments are used to monitor the pressure of the gas in sealed tanks. They are applied to indicate the relative pressure of the gas on site. They are designed to monitor Medium Voltage systems.

Technical Parameters

Case diameter

Scale range

- Accuracy
- Ambient conditions
- Leakage rate
- Process connection
- Installation method

Window glass

Weight

Dimensions

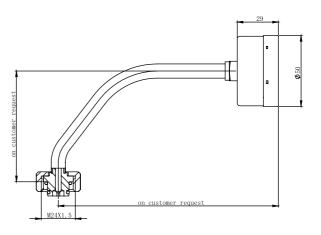


KL50 Pressure Gauge

.....

Features

- Display the relative pressure of the gas in the closed container at real-time temperature.
- Suitable for indoor or outdoor installation.
- AISI 304 hermetically sealed stainless steel case.
- Gas connection tubes are made of AISI 316 stainless steel.



KL50 pressure gauge sample table 1 size

Application

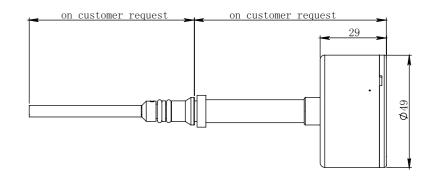
- SF₆ gas Insulated RMU
- SF₆ gas Insulated Switchgear

Options

- Process connection: customizable.
- Measuring medium: SF_6 , Air, N_2 , $SF_6 + N_2$ and other gases.

......

■ Wide temperature range-40°C to +60°C .



KL50 pressure gauge sample table 2 size

50mm

0 to 0.6 bar $\pm 1.5\%$ FS (+20 $\pm 1^{\circ}$ C) $\pm 2.5\%$ FS (-20°C~ +60°C) (gas phase) -20° C to +60° C, relative humidity $\leq 95\%$ RH $\leq 1 \times 10^{-9}$ Pa·m³/s (Helium leakage inspection) M24 $\times 1.5$ (customizable) Radial or Axial Laminated safety glass 0.2kg

KL60 **Density Meter / Pressure Gauge**



KL60

Density Meter / Pressure Gauge

Description

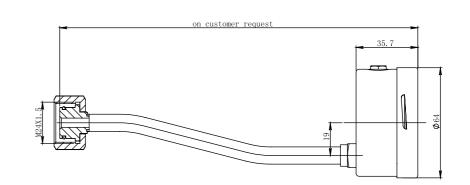
These instruments are used to monitor SF₆ gas density in sealed tanks. They are applied to indicate gas density. They are designed to monitor Medium Voltage systems.



- The temperature compensation device ensures higher measurement accuracy.
- Suitable for indoor or outdoor installation.
- AISI 304 hermetically sealed stainless steel case.
- Gas connection tubes are made of AISI 316 stainless steel.
- The on-screen display value and output signals are independent of the impact of external environment, such as altitude.

| Technical Parameters |
|----------------------|
| Case diameter |
| Scale range |
| Accuracy |
| Degree of protection |
| Ambient conditions |
| Leakage rate |
| Process connection |
| Installation method |
| Window glass |
| Impact resistance |
| Weight |
| Pressure element |
| |

Dimensions



Application

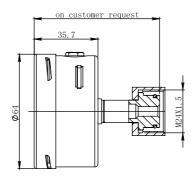
Options

- SF₆ gas Insulated RMU
- SF₆ gas Insulated Switchgear

- Process connection: customizable.
- Measuring Medium: SF₆, Air, N_2 , SF₆ + N_2 and other gases.

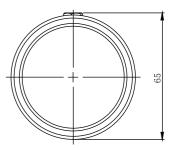
.....

- Suitable for High-altitude environment.
- Wide temperature range-40°C to +60°C .



```
64mm
1 to 2bar abs
±1.5%FS (+20±1°C), ±2.5%FS (-20°C~+60°C)
(gas phase). Optional: \pm 1.0\%FS (+20\pm 1^{\circ}C) ,
\pm 1.8\%FS20°C\sim +60°C) (gas phase)
IP65
-20° C to +60° C, relative humidity ≤ 95%RH
\leq 1 \times 10^{-9} \text{ Pa} \cdot \text{m}^3/\text{s} (Helium leakage inspection)
M24 \times 1.5 (customizable)
Radial or Axial
Laminated safety glass
30g
0.3kg
Bourdon tubes
```

KL60 Dimensions - Low-Rear Configuran



KL60 Dimensions - Central-Rear Configuration

ZMJ60 Density Monitor



Description

These instruments are used to monitor the density of SF_6 gas in sealed tanks and can be widely used in medium voltage switchgear and RMU. They' re suitable for outdoor bad external conditions.

They can provide multiple solutions to support new substations and the intelligent transformation of existing substations.



ZMJ60 Density Monitor

.....

Features

- Compact design, customizable installation interface, convenient and reliable.
- Process connection customizable in accordance with customer's demands.
- Up to three sets of switching contacts can be provided according to user's needs.
- Temperature compensated.

Technical Parameters

Case diameter

Case material

Scale range

Accuracy

Ambient conditions

Degree of protection

Leakage rate

Contact type

Process connection

Installation method

Insulation properties

Contact electrical parameters

Weight

Pressure lement

Dimensions

210 Customizable length

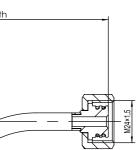
Application

- SF₆ gas Insulated RMU
- SF₆ gas Insulated Switchgear

- Options
- Different measuring ranges.
- Wide temperature range -40°C to +60°C .
- Outlet Direction and cable length.
- Installation method.
- Suitable for High-altitude environment.
- Can detect SF_6 , Air, N_2 , SF_6+N_2 and other gases.

......

| Ф64mm | | |
|---|--|--|
| Stainless steel | | |
| 0 to 2bar abs. (customizable) | | |
| ±1.5%FS (+20±1°C) , ±2.5%FS (-20°C ~ +60°C) (gas phase); Optional: ±1.0%FS (+20±1°C) , ±1.8%FS (-20°C~ +60°C) (gas phase) | | |
| -20° C to +60° C, relative humidity \leqslant 95%RH | | |
| IP65 | | |
| $\leqslant 1 \times 10^{\cdot 9} \text{Pa} \cdot \text{m}^3\text{/s}$ (Helium leakage inspection) | | |
| Magnetic snap-action switch (upper limit three groups, normally open or normally closed) | | |
| M20×1.5 (customizable) | | |
| Radial or Axial | | |
| Insulation resistance: >100 MΩ (500 V DC) Withstand voltage: 2kV, 50/60 Hz 1 min | | |
| Power: 30VA Upper limit operating voltage: 380V Upper limit current: 1A | | |
| 0.3kg | | |
| Bourdon tubes | | |
| | | |





ZMJ60R Density Monitor





ZMJ60R Density Monitor

.....

Application

■ SF₆ Gas Insulated Ring Main Unit

■ SF₆ Gas Insulated Switch gear

Description

ZMJ60R is used to monitor the density of gas in closed containers, and can be widely used in medium voltage switchgear and ring network cabinet. It can display gas density on site, and reliably output SF_6 gas density signal for remote monitoring and monitoring. It can be used in the new substation building and intelligent transformation of existing substation.

Features

- Compact design, customizable installation interface to user's need, convenient and reliable.
- Suited for different indoor and outdoor installation requirements.
- Up to three sets of contact switches.
- RS485 remote transmission function, convenient remote monitoring.
- Temperature compensated

Options

.

- Measuring range.
- Wider temperature range: optional -40°C ~ +60°C .
- Outlet mode and cable length.
- Installation method.
- High altitude environment use.
- Measuring Medium: SF₆, Air, N₂, SF₆+N₂ and other gases.

.....

| Remote part of the main electrical performance indicators and specifications | | | | | |
|--|------------|-----------|---|--|--|
| Operating voltage | 10~30VDC | EMC tests | IEC61000-4-2: Level 4 IEC61000-4-3: Level 3 IEC61000-4-4: Level 4 IEC61000-4-5: Level 3 IEC61000-4-6: Level 3 | | |
| Power consumption | <0.5W | | | | |
| Communication mode | RS485 | | | | |
| Communication protocol | Modbus RTU | | | | |
| Bandrate | 9600bps | | IEC61000-4-8: Level 5 | | |

Technical Parameters

Case diameter

- Scale range
- Accuracy of indication

Degree of protection

Ambient condition

Leakage rate

Process connection

Installation method

Electrical connection

Insulation property(contact part)

Contact type

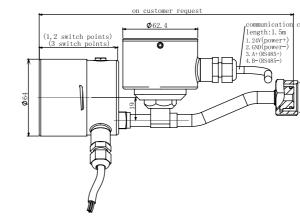
Impact rating

Contact electrical parameters

Weight

Pressure element

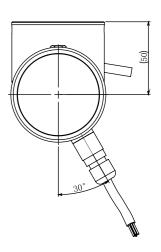
Dimensions



| 64mm |
|--|
| 0 ~ 2bar abs.(customizable) |
| $\pm 1.5\%$ FS (+20 $\pm 1^{\circ}$ C) ; $\pm 2.5\%$ FS (-20°C \sim +60°C) (gas) |
| IP65 |
| -20°C ~ +60°C realative humidity \leq 95% |
| $\leqslant 1 \times 10^{\text{-9}}\text{Pa}\cdot\text{m}^3\text{/s}$ (Helium leakage inspection) |
| M20 x 1.5 (customizable) |
| Radial or Axial |
| Pluggable connector, wire diameter 1 ~ 2.5 mm ² (1.5mm ² recommended) |
| Insulation resistance: >100MΩ (DC500V) Power frequency withstand voltage: 2kV, 50/60Hz, 1min |
| Magnetic snap-action switch (Up to 3 set of contact ,NO & NC) |
| 30 g |
| Capacity: 30VA Uplimit switching voltage: 380V Uplimit switching current: 1A |
| 0.3kg |
| Bourdon tube |

abl





ZMJ60V Density Monitor





ZMJ60V Density Monitor

.....

Application

- SF₆ gas Insulated RMU
- SF₆ gas Insulated Switchgear

Description

These instruments are used to monitor the density of SF_6 gas in sealed tanks, and can be widely used in medium voltage switchgear, RMU. It's suitable for outdoor harsh external conditions.

It can provide multiple solutions to support new substations and the intelligent transformation of existing substations.

The electrical maintenance personnel can make SF_6 gas density monitor calibration or gas filling without disassembling SF_6 density monitor.

Features

- Compact design, customized installation interface, convenient and reliable.
- Process connection customizable in accordance with customer's demands.
- Up to three sets of switching contacts can be provided according to user's needs.
- Without disassembling SF₆ density monitor, SF₆ gas density monitor can be calibrated or replaced.
- Without disassembling the screws, a person can operate independently, which is convenient.
- Temperature compensated.
- It can facilitate on-site personnel to measure micro-water and supplement air for switch.
- Avoid the sealing surface and sealing joint damage caused by the disassembling.

Options

- Different measuring ranges.
- Wide temperature range -40° C to +60° C.
- Measuring Medium: SF₆, Air, N₂, SF₆+N₂ and other gases.

.....

Remote transmission function.

Technical Parameters

Case diameter

Case material

Scale range

Accuracy

Ambient conditions

Degree of protection

Leakage rate

Contact type

Process connection

Maintenance connection

Installation method

Insulation properties

Withstand voltage

Contact electrical parameters

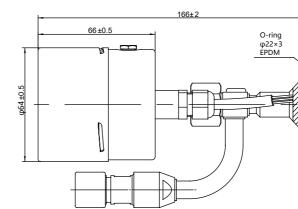
Max. operating voltage

Max. current

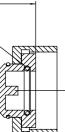
Weight

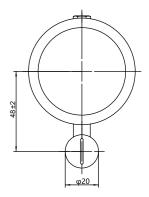
Pressure element

Dimensions



```
Φ64mm
Stainless steel
0 to 2bar abs. (customizable)
\pm 1.5\% FS (+20°C \pm 1°C) , \pm 2.5\% FS (-20°C~ +60°C) (gas
phase); Optional: ±1.0%FS (+20°C ±1°C) , ±1.8%FS
(-20°C∼ +60°C) (gas phase)
-20° C to 60° C, relative humidity ≤ 95%RH
IP65
\leq 1 \times 10^{-9} \text{ Pa} \cdot \text{m}^3/\text{s} (Helium leakage inspection)
Magnetic snap-action switch (upper limit three groups,
normally open or normally closed)
M20×1.5 (customizable)
M16×1.5 (customized and additional adapter needed to
the calibrator or gas tank)
Radial or Axial
Insulation resistance: >100 MΩ (500 V DC)
2kV, 50/60 Hz 1 min
Power: 30VA
380V
1A
0.3kg
Bourdon tubes
```





DDM60R Digital Density Monitor





DDM60R Digital Density Monitor

.....

Application

- SF₆ Gas Insulated Swithchgear (GIS)
- SF₆ Insulated Circuit Breaker
- SF₆ Insulated Pole-Mounted Switch
- SF₆ Insulated Transformer
- SF₆ Insulated CT or PT
- SF₆ Insulated Bus System

Description

DDM60R digital remote transmission density relay is used to monitor the density of SF_6 gas in a closed container. It has real-time remote transmission of SF_6 gas density change data, realizes online remote monitoring function, and can display the gas density on site. When the density value reaches the set value, the contact output alarm signal. Suitable for medium voltage system monitoring. It can be used in the new substation building and intelligent transformation of existing substation.

Features

- Local digital display and control.
- The microswitch is used as the signal output device to realize the free switching between normally open and normally closed points.
- Temperature Compensated.
- The alarm value can be set on site and can be applied to cabinets with different alarm values.
- Small size, installation interface can be customized, convenient and reliable.
- RS485 bus interface, easy to do the system expansion, and to achieve telemetry, remote control functions. Strong EMC capability.

Options

■ Measuring Medium: SF₆, Air, N₂, SF₆+N₂ and other gases.

.....

| Remote part of the main electrical performance indicators and specifications | | | | | |
|--|----------------|-----------|---|--|--|
| Operating voltage | 10~30VDC | EMC tests | IEC61000-4-2: Level 4 IEC61000-4-3: Level 3 IEC61000-4-4: Level 4 IEC61000-4-5: Level 4 IEC61000-4-6: Level 3 IEC61000-4-8: Level 5 IEC61000-4-9: Level 5 | | |
| Power consumption | <1W(max. 1.5W) | | | | |
| Communication mode | RS485 | | | | |
| Communication protocol | Modbus RTU | | | | |
| Bandrate | 9600bps | | | | |

Technical Parameters

Scale range

Accuracy of transmitter

Degree of protection

Ambient conditions

Leakage rate

Process connection

Installation method

Electrical connection

Insulation property(contact part)

Contact type

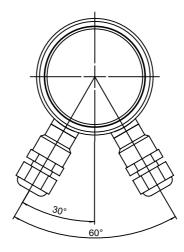
Impact rating

Contact electrical parameters

Window glass

Weight

Dimensions



-0.1~0.9MPa

Pressure: ±0.5%FS Temperature: ±1°C Pressure at 20°C: ±1.0%FS

IP65

-40°C ~ +70°C , relative humidity: $\ \leqslant$ 95%RH

 $\leq 1 \times 10^{-9} \, \text{Pa} \cdot \text{m}^3/\text{s}$ (Helium leakage inspection)

M20×1.5 (customizable)

Radial or Axial

Preset cable

Insulation resistance: >100MΩ (DC500V) Power frequency withstand voltage: 2kV, 50/60Hz, 1min

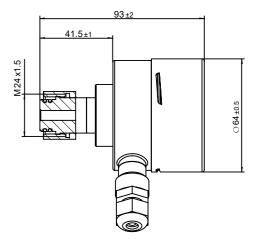
Magnetic holding electronic relay

30 g

Uplimit switching voltage: 380VAC/240VDC Uplimit switching current: 5A

Laminated safety glass

0.3kg



ZMJ100A Density Monitor



Description

ZMJ100A is used to monitor the density of SF_6 gas in a closed container, can display the gas density on site, and alarm when the density value reaches the set value. Suitable for medium voltage system monitoring. It can be used in the new substation building and intelligent transformation of existing substation.



Features

- Up to 3 set of contacts switches.
- The contact value is adjustable.
- Temperature compensated

ZMJ100A Density Monitor

.....

Application

- SF₆ Gas Insulated Swithchgear (GIS)
- SF₆ Insulated Circuit Breaker
- SF₆ Insulated Pole-Mounted Switch
- SF₆ Insulated Transformer
- SF₆ Insulated CT or PT
- SF₆ Insulated bus system

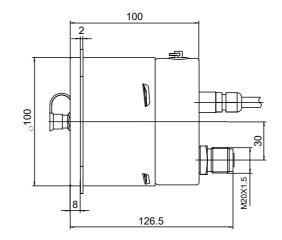
Options

Different measuring ranges.

■ Measuring Medium: $SF_{6^{n}}$ Air, $N_{2^{n}}$ SF_{6} + N_{2} and other gases.

......

Dimensions



Technical Parameters

Scale range

Measuring accuracy

Degree of protection

Ambient condition

Leakage rate

Process connection

Installation method

Insulation property(contact part)

Contact type

Contact electrical parameters

Weight

Pressure element

-0.1 ~ 2.8bar 20 ° C±1°C, 1.5%FS -20 ° C ~ +60 ° C, 1.5%FS (gas) IP54 -25°C ~ +60°C , relative humidity: ≤ 95%RH

 $\leq 1 \times 10^{-9} \text{ Pa} \cdot \text{m}^3/\text{s}$ (Helium leakage inspection)

M20 x 1.5 (customizable)

Radial or Axial

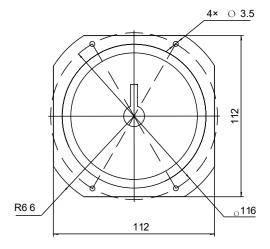
Insulation resistance: >100MΩ (DC500V) Power frequency withstand voltage: 2kV, 50/60Hz, 1min

Magnetic snap-action switch

30W/50VA, 1A. (upper limit) 220VDC/380V 50/60Hz(upper limit)

1.2kg

Bourdon tube



RDH40 SF₆ Gas density and dew transmitter



RDH40 SF₆ Gas density and dew transmitter

.....

Description

RDH40 is mainly used to monitor the temperature, pressure, density and moisture content of SF₆ gas in closed containers, with real-time remote monitoring function. The intelligent compensation technology is used inside the product, which can track the nonlinear change of SF₆ gas pressure and the change of micro-water content in real time, and the measurement is accurate and widely used. Suitable for monitoring of medium and high voltage systems. It can be used in the new substation building and intelligent transformation of existing substation.

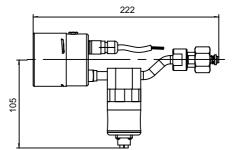
Technical Parameters

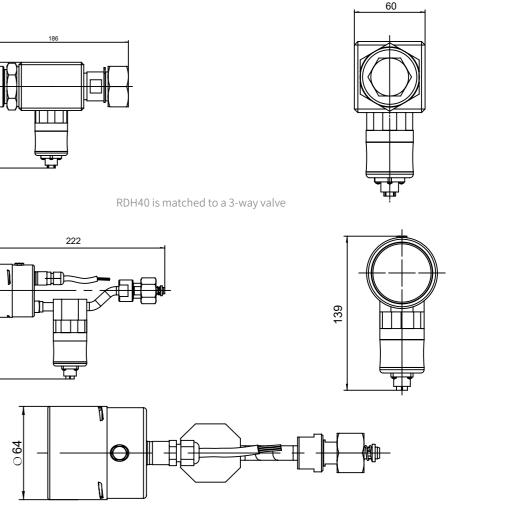
- Pressure measuring range Dew measuring range
- Accuracy of transmitter
- Degree of protection
- Ambient condition
- Leakage rate
- Process connection
- Electrical connection
- Weight

Dimensions

Features

- Suitable for medium or high volatage systems.
- Multi-parameter instrument for simultaneous monitoring of gas dew point, density, pressure and temperature with excellent accuracy.
- RS485 bus interface (Modbus RTU).
- Small size, beautiful structure.





The RDH40 is matched to a medium pressure gauge

Application Range

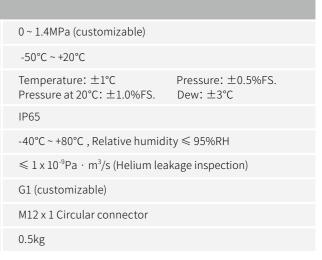
- SF₆ Gas Insulated Swithchgear (GIS)
- SF₆ Insulated Circuit Breaker
- SF₆ Insulated Pole-Mounted Switch
- SF₆ Insulated Transformer
- SF₆ Insulation CT or PT
- SF₆ Insulated bus system

Optional features

■ Measuring Medium: SF₆, Air, N₂, SF₆+N₂ and other gases.

.....

| Remote part of the main electrical performance indicators and specifications | | | | | |
|--|------------|-----------|---|--|--|
| Operating voltage | 10~30VDC | EMC tests | IEC61000-4-2: Level 4 IEC61000-4-3: Level 3 IEC61000-4-4: Level 4 IEC61000-4-5: Level 4 IEC61000-4-6: Level 3 IEC61000-4-8: Level 5 IEC61000-4-9: Level 5 | | |
| Power consumption | <0.5W | | | | |
| Communication mode | RS485 | | | | |
| Communication protocol | Modbus RTU | | | | |
| Bandrate | 9600bps | | | | |



MDK40 Density Switch



Description

These instruments are used to monitor the density of SF_6 gas in sealed tanks, and can be widely used in medium voltage switchgear and RMU. They' re suitable for outdoor harsh external conditions.

They can provide multiple solutions to support new substations and the intelligent transformation of existing substations.



MDK40 Density Switch

.....

Features

- Gas compensation ensures higher set point accuracy.
- Can provide up to three sets of microswitch contacts that instant and accurate switching
- High shock resistance.
- Normally closed contacts will not set a false alarm due to vibration.
- Temperature compensated



Measuring range

Accuracy of set point

Degree of protection

Ambient conditions

Leakage rate

Process connection

Installation method

Electrical connection

Insulation properties

Contact type

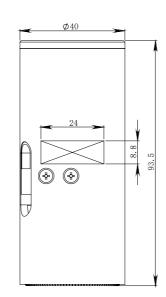
Impact rating

Contact electrical parameters

Weight

Pressure element

Dimensions



Application

- SF₆ gas insulated RMU
- SF₆ gas Insulated Switchgear

- Options
- Different measuring ranges.
- Wide temperature range.
- Measuring medium: SF₆ Air, N₂, SF₆+N₂ and other gases.

.....

```
0 \sim 3 bar abs. (customizable)
```

```
±2.0% @-30 ° C ~ +50 ° C
```

IP42

-25° C \sim +60° C, relative humidity \leq 95%RH

 $\leq 1 \times 10^{-9}$ Pa \cdot m³/s (Helium leakage inspection)

G1/4 (customizable)

Axial

Plug-in connection cable size: 0.2mm² to 2.5mm²

```
Insulation resistance: >100 M\Omega (DC 500V) Withstand voltage: 2kV, 50/60 Hz,1min
```

Microswitch

30g

30W/50VA, 1A (upper limit) 220VDC/380V 50/60Hz (upper limit)

0.3kg

Bellows

